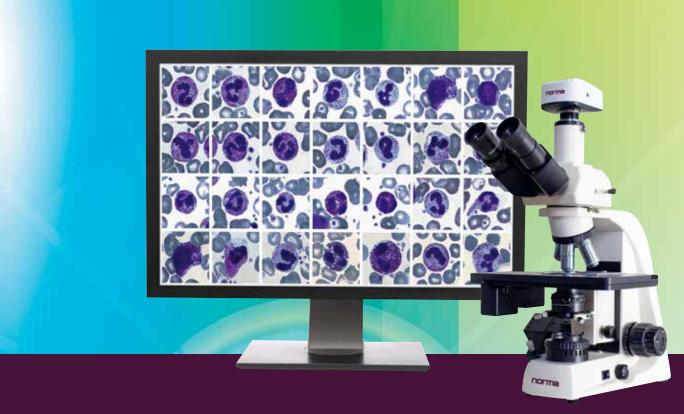
normavision

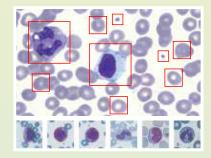


NormaVision G

Automated blood cell image analysis system

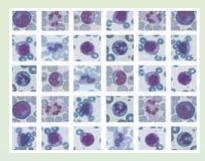
- Digital blood cell morphology for small and medium laboratories
- Automation, standardization and documentation of your work
- Automated scanning and identification of blood cells (WBC, RBC, PLT)
- Pre-classification and validation
- Continuous improvement of professional skills

Blood cell analysis process



٦

Automatic scanning of the microscopic image of a blood smear; collection of data for analysis.



2

Automatic identification and pre-classification of blood cells.



3

Review and validation of the results by a specialist.



Ч

Integration of the analysis results into the report; consultation.

www.normadiagnostika.com